126 CHESTNUT STREET, WARWICK RI 02888 T 401.467.8232 F 401.941.2960 SALES@DAYOLITE.COM WWW.DAYOLITE.COM REV011125 P1

Features

Extruded, shallow 2 1/2" aluminum housing. LED optimized optics for smooth, efficient illumination.

Programmable driver for custom lumen packages.

DAY-O-LITE

Equator Series | EQL-SL-D-2'

0-10V dimming to 1% standard or Dim-to-Off.

DMX, Lutron and DALI protocols also available.

Sensor Ready for wireless Smart Lighting Solutions.

ADA compliant wall mount luminaire.

Declare Red List Approved.



Ordering Guide

¹ Lumens at 80CRI, 4000K, SI lens. Photometry page 2.	
² See page 2 for mounting option details.	

³All sensors remote mount only.

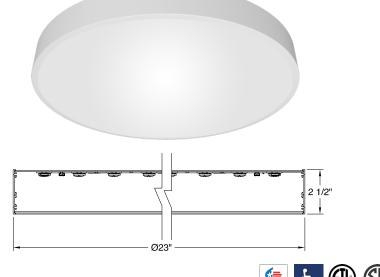
⁴EPC6 is standard unless otherwise specified. EPC not for DMX drivers.

BAA letter of compliance available at www.dayolite.com.

Project

Date

Qty Туре



Declare. BAA 🔙 🕭 🕀 r

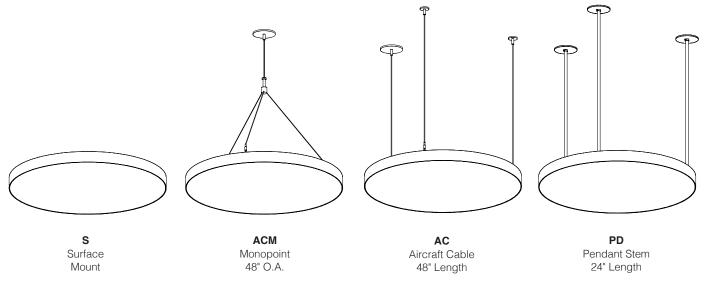
	1	1	t	1	1	r		
MODEL	OPTICS	ССТ		DIAMETER	MOUNTING ²	FINISH	OPTIONS	
EQL-SL-D				2				
EQL-SL-D Direct	STANDARD SI = Satin Ice Flat Acrylic lens. OPTIONAL CX = Opal Acrylic Convex lens. SP = Satin Ice Acrylic flat lens with Indirect decorartive Spill Light (For surface mounting)	27 = 2700K 90CRI* 30 = 3000K 80CRI 35 = 3500K 80CRI 40 = 4000K 80CRI 50 = 5000K 80CRI 90 CRI add "9" Ex: 940 = 4000K @ 90 CRI. 2700K always 90 CRI	SI LENS (Flat) LO = 2952 (32W, 92LPW) SO = 4054 (42W, 97LPW) HO = 5021 (53W, 95LPW) CX LENS (Convex) LO = 2922 (32W, 91LPW SO = 4021 (42W, 96LPW) HO = 4974 (53W, 94LPW) CUSTOM Specify < HO.	2 = 23"	AC = Aircraft Cable PD = Pendant Stem ACM = Mono- Point S = Surface WM = Wall Mount	W = White CC = Custom Color AMW = Anti-Microbial White	DIMMING DRIVERS DIM10 = 0-10V (1%) Standard DTO = 0-10V (Dim-to-Off) DIMST = 0-10V Step Dimming DIMSR = DALI Sensor Ready (5.0%) DALI = DALI (5.0%) DMX = DMX LUTRON [™] DIMMING DRIVERS LDE1 = Hi-Lume 1% EcoSystem LD2 = Digital 1% (DALI-2) L3DA3W = Hi-Lume 1% 3-Wire SENSORS & CONTROLS ³ AVO = Avi-On Sensor GAS = Casambi Wireless Control EMERGENCY ⁴ EMC = Emergency Circuit GTD = Generator Transfer Device EPC4 = 4W Emergency Battery EPC10 = 10W Emergency Battery EPC12 = 12W Emergency Battery EPC14 = Hexible Wiring Harness DWH = DMX Wiring Harness	

Notes

Suspensions

Standard suspension options include adjustable self-locking aircraft cables (AC), a 3-into-1 monopoint (ACM) and rigid pendant stems (PD). AC assembly is 48" x 1/16" with a 5" feed canopy and 2" suspension canopies. 60" 18 gauge power and 22 gauge dimming control SJT feed.

PD assemblies are 5/8" dia. (or 3/8" IP) hollow stem for power feed by others, 24" is standard.



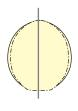
Consult factory for longer ACM, AC and PD suspension lengths.

See page 4 for number of AC & PD suspension points per diameter..

All feed canopies 5" dia., all non-feed canopies 2" dia.

All canopies white unless requested otherwise.

Photometry



FLAT LENS

EQL-SL-D-SI-40-**LO**-2 4000K CCT WATTS: 32 LUMENS: 2952 LPW: 92 Distribution: 100% Direct

CONVEX LENS

EQL-SL-D-CX-40-LO-CX

4000K CCT WATTS: 32 LUMENS: 2922 LPW: 91 Distribution: 100% Direct EQL-SL-D-SI-40-**SO**-2 4000K CCT WATTS: 42 LUMENS: 4054 LPW: 97 Distribution: 100% Direct

EQL-SL-D-CX-40-SO-2

4000K CCT WATTS: 42 LUMENS: 4021 LPW: 96 Distribution: 100% Direct EQL-SL-D-SI-40-HO-2

4000K CCT WATTS: 53 LUMENS: 5021 LPW: 95 Distribution: 100% Direct

EQL-SL-D-CX-40-HO-2

4000K CCT WATTS: 53 LUMENS: 4974 LPW: 94 Distribution: 100% Direct

40000K @ 80CRI, SI lens. Use the following multipliers for other CCTs: 2700K x 0.94, 3000K x 0.96, 3500K x 0.98, 5000K x 1.02. IES files @ www.dayolite.com

Specifications

HOUSING: One-piece aluminum spinning for a clean seamless appearance.

REFLECTOR: Die-formed, 20-gauge, cold rolled steel in high gloss baked white enamel.

OPTICS: Satin Ice Acrylic flat (SI) lens or opal acrylic convex (CX) lenses available.

LEDS: LED modules in 27/30/35/40 & 50K CCT, 80 CRI (90CRI available). Lumen maintenance minimum L₇₀= 50,000 hours. 3 SDCM color consistency. Zhaga compliant (Book 7). Field replaceable.

DRIVER: Standard driver is Class 2 AOC 0-10V to 1%, 120/277V input, PF > 90%, THD < 20 @ 120V. Additional dimming protocols available. All drivers prewired from factory for connection to control system (by others). Field replaceable.

MOUNTING: Standard options include adjustable self-locking aircraft cables (AC), monopoint (ACM) and rigid pendant stems (PD). AC assembly is 48" x 1/16" with a 5" feed canopy and 2" suspension canopies. 18 gauge power and 22 gauge dimming control SJT feed. A 3-into-1 monopoint is also available.

FINISH: Housing and components finished in baked white enamel. Canopies and pendant stems are white enamel unless otherwise specified. 5" Feed canopy w/2" Suspension canopies.

CERTIFICATION: Luminaires are cETLus listed conforming to UL STD. 1598 and certified to CSA STD C22.2 NO. 250.0. Suitable for dry & damp locations. Union Made in the United States of America. I.B.E.W., BAA compliant, Declare Red List Approved.

LEGAL: Day-O-Lite, a division of SCW Corporation. All rights reserved. The Day-O-Lite logo is a registered trademark of SCW Corporation. Day-O-Lite reserves the right to change specifications without notice for product improvement.